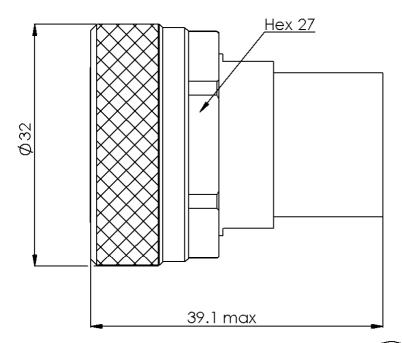
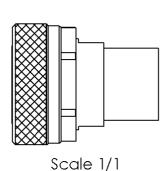
MALE 7/16 COAXIAL TERMINAISON

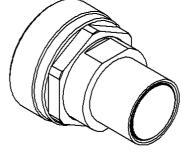
DC - 4 GHZ, 2W

R404.170.111

Series: TERMINATION







All dimensions are in mm.



COMPONENTS	MATERIALS	PLATING(µm)
BODY CENTER CONTACT OUTER CONTACT INSULATOR GASKET SUBSTRATE RESISTOR OTHERS PARTS	BRASS BRASS BRASS PTFE SILICONE RUBBER	SILVER 3 OVER COPPER 0.5 BBR 2 SILVER 5 OVER COPPER 0.5

Issue: 0814 D

In the effort to improve our products, we reserve the right to make changes judged to be necessary.



TECHNICAL DATA SHEET

2./2

MALE 7/16 COAXIAL TERMINAISON

DC - 4 GHZ, 2W

R404.170.111

Series: TERMINATION

ELECTRICAL CHARACTERISTICS

Frequency (GHz) DC - 2 2 - 4 V.S.W.R (\leq) 1.10 1.30

DC - 4	GHz
50	Ω
50	$\Omega \pm 5\%$
500	W
2	W (Free Air Cooled)
	W (Conduction Cooled)
	50 50

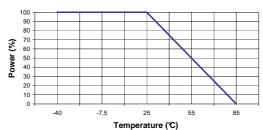
MECHANICAL CHARACTERISTICS

Connectors	7-16	Male	IEC 169-4
Weight	111,6500 g		

ENVIRONMENTAL CHARACTERISTICS

Operating temperature range	-40 / +85 °C
Storage temperature range	-40 / +85 °C

Power derating Versus temperature



SPECIFICATION

OTHER CHARACTERISTICS

